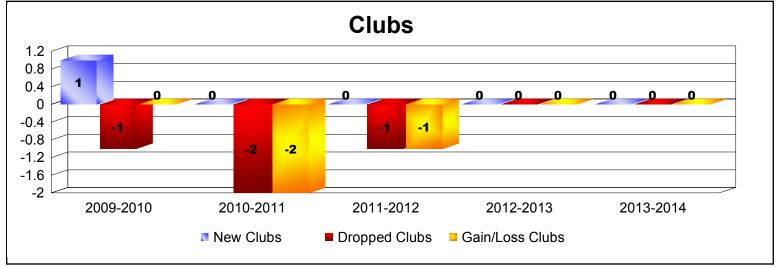
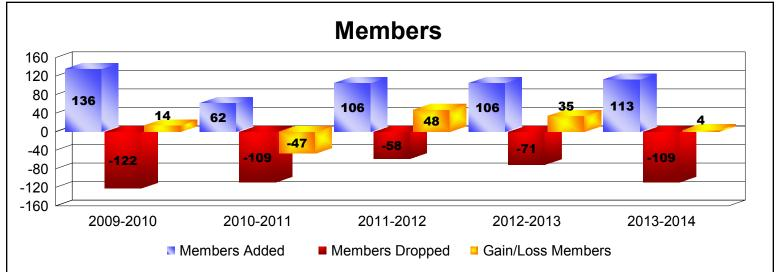
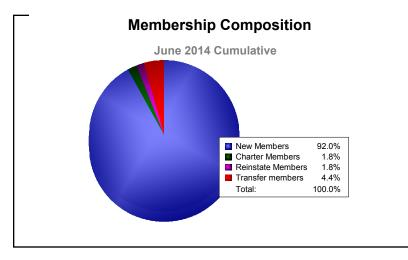
District J 3

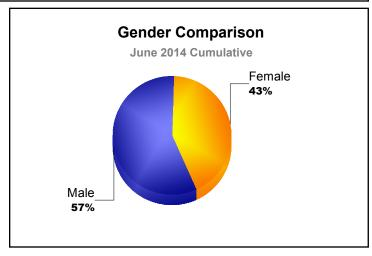
As of June 2014 Cumulative

Year	New Clubs	Dropped Clubs	Gain/ Loss Clubs	New Members	Charter Members	Reinstate Members	Transfer Members	Total Member Added	Total Members Dropped	Gain/ Loss Members
2009-2010	1	-1	0	94	24	15	3	136	-122	14
2010-2011	0	-2	-2	55	0	4	3	62	-109	-47
2011-2012	0	-1	-1	101	0	0	5	106	-58	48
2012-2013	0	0	0	102	0	2	2	106	-71	35
2013-2014	0	0	0	104	2	2	5	113	-109	4
Average	0	-1	-1	91	5	5	4	105	-94	11









MBR0065 Page 1 of 1 9/2/2014 12:32:38PM